
# 2020-21 Texas Academic Performance Report (TAPR)

District Name: HURST-EULESS-BEDFORD ISD

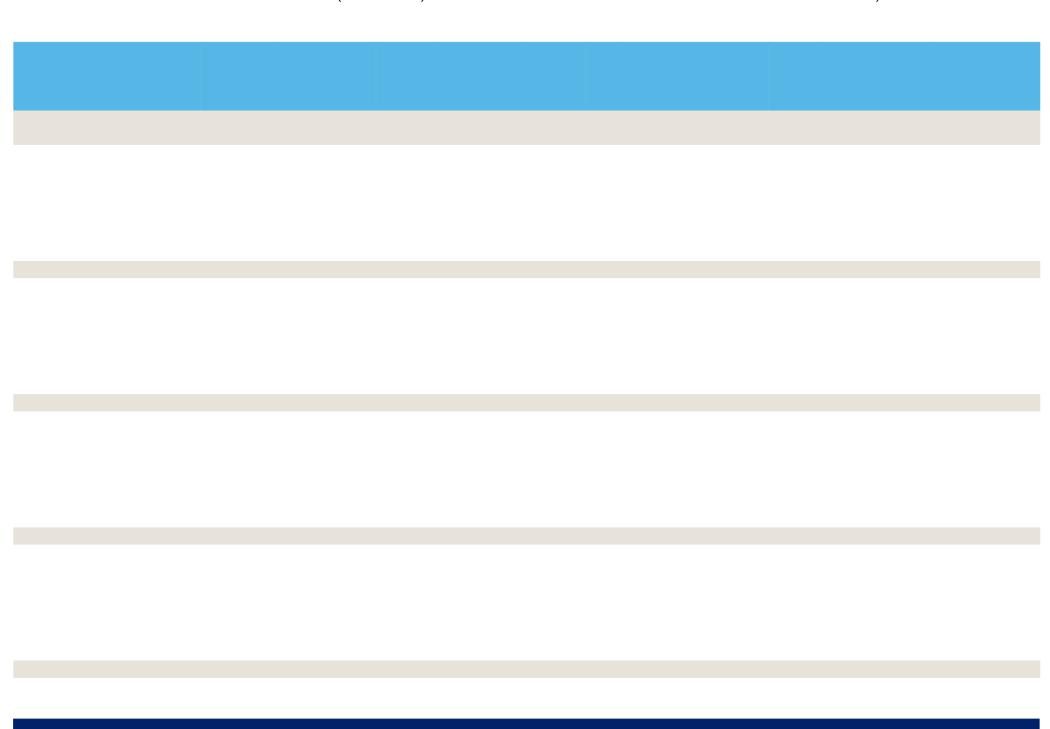
Campus Name: LAKEWOOD EL


Campus Number: 220916118

2021 Accountability Rating: Not Rated: Declared State of Disaster



## Texas Education Agency 2020-21 STAAR Performance (TAPR) LAKEWOOD EL (220916118) - HURST-EULESS-BEDFORD ISD - TARRANT COUNTTAPR)





#### Texas Education Agency 2020-21 STAAR Performance (TAPR) LAKEWOOD EL (220916118) - HURST-EULESS-BEDFORD ISD - TARRANT COUNTY

Due to the cancellation of spring 2020 STAAR, 2021 and 2019 STAAR data are shown.

	School Year		District	Campus	African American	Hispanic	White	American Indian	Asian	Pacific Islander		Special Ed (Current)	Ed	Continu- ously Enrolled	ously	Econ	EB/EL (Current & Monitored)
At Masters Grade Level	2021	18%	25%	28%	10%	22%	46%	-	57%	0%	29%	2%	11%	30%	23%	16%	36%
	2019	26%	36%	34%	22%	25%	49%	*	54%	*	18%	5%	18%	39%	24%	24%	41%
All Grades Writing																	
At Approaches Grade Level or Above	2021	58%	71%	53%	26%	47%	71%	-	71%	-	60%	0%	*	61%	30%	38%	50%
	2019	68%	75%	63%	43%	65%	69%	-	86%	*	67%	27%	*	64%	61%	54%	64%
At Meets Grade Level or Abo	ve2021	30%	44%	35%	16%	26%	58%	-	43%	-	20%	0%	*	39%	25%	24%	20%
	2019	38%	46%	31%	22%	22%	37%	-	43%	*	33%	18%					

## Texas Education Agency 2018-19 Progress (TAPR) LAKEWOOD EL (220916118) - HURST-EULESS-BEDFORD ISD - TARRANT COUNTY

Due to the cancellation of spring 2020 STAAR, 2019 and 2018 progress data are shown.

School Year	State	District	Campus	African American	

#### Texas Education Agency 2020-21 STAAR Participation (TAPR) LAKEWOOD EL (220916118) - HURST-EULESS-BEDFORD ISD - TARRANT COUNTY

Due to the cancellation of spring 2020 STAAR, 2021 and 2019 STAAR data are shown.

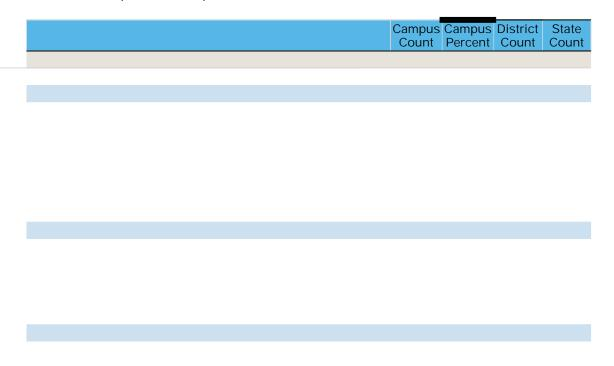
	State	District	Campus	African American	Hispanic	White	American Indian	Asian	Pacific Islander		Ed	Ed	ously	Non- Continu- ously Enrolled	Econ	EB/EL (Current & Monitored)
					2021 S		Participati rades)	on								
All€Tests						(,										
Assessment Participant	88%	94%	92%	94%	94%	92%	-	97%	57%	92%	89%	92%	93%	90%	93%	100%
Included in Accountability	83%	90%	89%	87%	91%	90%	-	97%	57%	92%	85%	83%	92%	82%	89%	98%
Not Included in Accountability: Mo	obile3%	3%														

## Texas Education Agency 2020-21 Attendance, Graduation, and Dropout Rates (TAPR) LAKEWOOD EL (220916118) - HURST-EULESS-BEDFORD ISD - TARRANT COUNTY

	State	District	Campus	African American	Hispanic		American Indian		Pacific Islander			Econ Disadv	EB/EL
Attendance Rate													
2019-20	98.3%	99.0%	99.1%	99.0%	99.1%	99.2%	*	99.2%	*	99.0%	98.6%	98.9%	99.4%
2018-19	95.4%	96.6%	96.6%	96.8%	96.0%	97.1%	*	97.1%	96.5%	95.1%	95.5%	96.0%	96.5%
Chronic													

TEA | Governance and Accountability | Performance Reporting

#### Texas Education Agency 2020-21 Graduation Profile (TAPR) LAKEWOOD EL (220916118) - HURST-EULESS-BEDFORD ISD - TARRANT COUNTY



## Texas Education Agency 2020-21 College, Career, and Military Readiness (CCMR) (TAPR) LAKEWOOD EL (220916118) - HURST-EULESS-BEDFORD ISD - TARRANT COUNTY

There is no data for this campus.


#### Texas Education Agency 2020-21 CCMR-Related Indicators (TAPR) LAKEWOOD EL (220916118) - HURST-EULESS-BEDFORD ISD - TARRANT COUNTY

There is no data for this campus.

## Texas Education Agency 2020-21 Other Postsecondary Indicators (TAPR) LAKEWOOD EL (220916118) - HURST-EULESS-BEDFORD ISD - TARRANT COUNTY

There is no data for this campus.

#### Texas Education Agency 2020-21 Staff Information (TAPR) LAKEWOOD EL (220916118) - HURST-EULESS-BEDFORD ISD - TARRANT COUNTY



## Texas Education Agency 2020-21 Staff Information (TAPR) LAKEWOOD EL (220916118) - HURST-EULESS-BEDFORD ISD - TARRANT COUNTY

	Campus			
Staff Information	Count/Average	Percent	District	State
Number of Students per Teacher	15.5	n/a	15.8	14.5

Staff Information	Campus	District	State
Experience of Campus Leadership:			
Average Years Experience of Principals	5.0	6.8	6.4
Average Years Experience of Principals with District	3.0	6.4	5.5
Average Years Experience of Assistant Principals	1.0	6.2	5.5
Average Years Experience of Assistant Principals wi	th District 1.0	5.4	4.8
Average Years Experience of Teachers:	10.1	12.4	11.2
Average Years Experience of Teachers with District:	6.6	7.7	7.2
Average Teacher Salary by Years of Experience (regular d	uties only):		
Beginning Teachers	\$57,700	\$55,400	\$50,849
1-5 Years Experience	\$60,058	\$59,832	\$53,288
6-10 Years Experience	\$62,354	\$62,682	\$56,282
11-20 Years Experience	\$65,390	\$65,256	\$59,900
21-30 Years Experience	\$70,494	\$70,275	\$64,637
Over 30 Years Experience	\$77,551	\$82,249	\$69,974
Average Actual Salaries (regular duties only):			
Teachers	\$63,407	\$64,273	\$57,641
Professional Support	\$69,991	\$72,399	
Campus Administration (School Leadership)	\$92,998	\$96,787	\$83,424
Instructional Staff Percent:	n/a	66.7%	64.6%
Contracted Instructional Staff (not@ncl@above):[]0 c	1 1 J 1 j []0 d 0.0	O j 451.72 142. <b>3.6</b>	78.62 0.14 <b>5,731.4</b> ]

	Can	npus		
Program <b>Militation</b>	Count	Percent	District	

#### Texas Education Agency 2020-21 Staff Information (TAPR) LAKEWOOD EL (220916118) - HURST-EULESS-BEDFORD ISD - TARRANT COUNTY

- Indicates there are no students in the group.
- \* Indicates results are masked due to small numbers to protect student confidentiality.
- \*\* When only one student disability or assessment group is masked, then the second smallest student disability or assessment group is masked regardle n/alndicates data reporting is not applicable for this group.
- ? Indicates that the data for this item were statistically improbable or were reported outside a reasonable range.